Navigating the Climb – Strategies to Help the Challenging Resident

Janice Yeung, BSc.(Pharm), ACPR, Pharm.D
Coordinator, LMPS Pharmacy Practice
Residency Program









Objectives

Setting up for success...

1.To describe strategies for preventing challenging resident problems and issues

When the ascent slows...

- 2.To provide a framework for analyzing a challenging resident's problems using Steinert's framework
- 3.To describe preceptor strategies for managing and helping the resident to resolve these problems









Objectives

When a different path must be navigated...

4.To provide a process for when a resident fails to meet the expected level of performance for a rotation or the residency program itself









Polling Question # 1

How long have you been precepting students or residents?

A.I haven't yet precepted, but plan to soon

B.1 - 5 years

C.5 - 10 years

D.10 - 15 years

E.Too long to remember.....









Why Precept?

- Can be a very rewarding experience
- Opportunity to give back to our profession
- Investment in the training of our future colleagues and leaders









Residents whom preceptors enjoy

- Enthusiastic, energetic, eager
- Motivated
- Learns from mistakes
- Volunteers for tasks and extra work
- Punctual, follows direction
- Puts in extra time
- Asks for feedback

Residents who are challenging/difficult

- Lethargic, listless, lazy
- Disorganized
- Repeats the same mistakes
- No initiative
- Not punctual, ignores rules
- Indifferent
- Defensive or hostile when feedback is given

Hendricson W, J of Dent Edu 2002;66(1):43-61









Who?

A challenging resident is one who is not meeting the expectations of the residency program because of a **problem** with **knowledge**, **attitude** or **skills**

Steinert Y, BMJ 2008;336:150-3

http://www.clipartpanda.com/clipart_images/guide-pictures-clip-art-9633233









Polling Question # 2

How often have you encountered a challenging resident or learner?

- A. Never
- B. Rarely
- C. Sometimes
- D. Frequently









What is the Impact?

Preceptor

- Frustrating
- Stressful
- Intimidating/difficult
- Time intensive
- May avoid or be reluctant to precept in the future

Resident

- Frustrating
- Stressful
- Overwhelming
- Feelings of inadequacy
- Insecurity/self doubt
- Can have a profound effect on their peers









Objectives

Setting up for success...

1.To describe strategies for preventing challenging resident problems and issues

When the ascent slows...

- 2.To provide a framework for analyzing a challenging resident's problems using Steinert's framework
- 3.To describe preceptor strategies for managing and helping the resident to resolve these problems









Pharmacy Practice Residency

- Residency is a process
- Each resident will have a unique experience and progress differently
- Setting up our learners up for success is imperative









The Four Stages of Competence

Unconscious Incompetence

Conscious Incompetence Conscious Competence Unconscious Competence









Unconscious Incompetence

- We don't know what we don't know
- We are inept and unaware of it
- Must recognize our own incompetence and the value of the new skill before we can move to the next stage









Conscious Incompetence

- We know what we don't know
- Awareness of what we don't know and can't do makes us aware of how much we need to learn
- Learning starts at this stage









Conscious Competence

- We understand or know how to do something, but need to think and work hard to do it
- Demonstrating the skill may be broken down into steps
- Heavy conscious involvement









Unconscious Competence

 With continued practice and application, the skill becomes "second nature" and can be easily performed

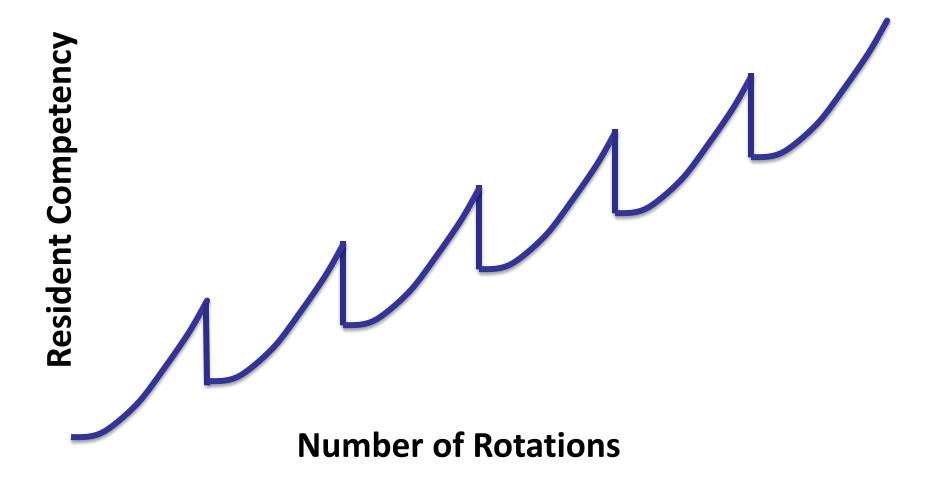








The Climb











Setting Expectations

On the FIRST day of the rotation...

- 1. Provide a written set of expectations:
 - Rotation learning objectives
 - Resident and preceptor responsibilities

 establish accountability
 - Discuss what is expected of the resident <u>each</u> day









Setting Expectations

- 2. Clearly state what the expected level of performance is by the end of the rotation
 - Evaluation methods (formative/summative)
- 3. Utilize rubrics
 - Clearly communicates specific performance requirements
 - Standardizes assessment methods between preceptors









Knowledge Rubric

Knowledge Rubric

Level	Characteristics
Remembering	Data recall.
	Able to state/list previous learned information.
	Shallow processing, draws out factual answers.
Understanding	Understands meaning.
	Demonstrates understanding of facts/ideas through the ability to translate, interpret and extrapolate information.
	'
Applying	Uses learning in novel situations.
	Able to use/implement information in settings that are new, unfamiliar or have a new slant.
Analyzing	Understands elements and relationships.
	Able to break down information into parts and determine how they relate to one another
	and the overall organizational structure or purpose. Able to use this information to solve
	problems.

^{*}Knowledge rubric based on Bloom's Taxonomy









Skills Rubric

Skills (Provision of Pharmaceutical Care) Rubric

Level	Characteristics	
Novice	Has incomplete understanding and minimal or "textbook" knowledge without connecting it to practice.	
	Approaches tasks mechanistically.	
	Little or no conception of dealing with complexity.	
	Needs close supervision or instruction.	
Advanced	Has a working understanding and knowledge of key aspects.	
Beginner	Tends to see actions as a series of steps.	
	Appreciates complex situations, but only able to achieve partial resolution.	
	Able to achieve some steps using own judgement, but supervision needed for overall task.	
Competent	Has good working and background understanding.	
	Now sees actions at least partially in terms of longer-term goals.	
	Copes with complex situations through deliberate analysis and planning.	
	Able to work independently to a standard that is acceptable though it may lack refinement. Able to achieve	
	most tasks using own judgement.	
Proficient	Has a deeper understanding.	
_	Sees overall "picture" and how individual actions fit within it. Sees what is most important in a situation.	
	Deals with complex situations holistically. Decision-making is more confident.	
	Can achieve a high standard routinely and independently.	
	Able to take full responsibility for own work.	

^{*}Skills rubric based on Dreyfus Model of Skill Acquisition









Expected Level of Performance

Expectations of Resident Performance

Time Point	Expected Level of Performance (for moderately complex patients and drug therapy problems)		
Direct Patient Care Rotations 1 - 3	A. Knowledge	Understanding	
	B. Skills	Advanced Beginner	
	C. Attitudes and Professional Behaviour	Consistently Exhibits	
Direct Patient Care Rotations 4 - 6	A. Knowledge	Applying	
	B. Skills	Competent	
	C. Attitudes and Professional Behaviour	Consistently Exhibits	
Direct Patient Care Rotations 6 +	A. Knowledge	Analysing	
	B. Skills	Proficient	
	C. Attitudes and Professional Behaviour	Consistently Exhibits	









Tailoring to the Resident

- 1. Ask the resident what are <u>their</u> specific rotation goals and objectives
- 2. Assess the resident's incoming knowledge and clinical experience early
- Determine which preceptor role would most benefit the resident and re-assess this throughout the rotation









Preceptor Roles

Direct Instruction

Modeling

Coaching

Facilitating









Direct Instruction

- Ensuring the resident has the background information necessary before skills can be applied or performed
- Refer resident to relevant resource materials and then check their understanding
 - E.g.: Assign readings on a disease state and potential treatments relevant to a patient the resident will follow on the ward









Modeling

- Demonstrating a skill or process while "thinking out loud"
- Resident hears and observes the preceptor's problem solving process and actions
 - E.g.: The preceptor articulates and demonstrates how they prepare for and conduct a counseling session with a patient









Coaching

- Resident performs a skill under the observation of the preceptor, who provides ongoing feedback during the process
 - E.g.: The resident is asked to identify the drug related problems for a patient and "think out loud" while doing so. The preceptor provides feedback during the process.









Coaching

- Resident performs a skill under the observation of the preceptor, who provides ongoing feedback during the process
 - E.g.: The resident is asked to identify the drug related problems for a patient and "think out loud" while doing so. The preceptor provides feedback during the process.









Feedback

On the FIRST day of the rotation....

- 1. Ask the resident for permission to provide feedback to them
- 2. Ask the resident to provide feedback to you
- 3. Commit to daily 5-minute feedback sessions
- 4. Create mutual respect









Objectives

Setting up for success...

1.To describe strategies for preventing challenging resident problems and issues

When the ascent slows...

- 2.To provide a framework for analyzing a challenging resident's problems using Steinert's framework
- 3.To describe preceptor strategies for managing and helping the resident to resolve these problems









Scenario # 1

You have Sally on rotation with you. It is day 2 of the rotation and in the AM, you had asked her to work up a patient on the ward. Two hours later, you meet and ask her to present that patient to you, along with her care plan for this patient. Very quickly into the presentation, you realize she is **struggling**. She did not interview or speak with the patient and is missing pertinent clinical information.









Polling Question # 3

When you've encountered a challenging resident, what was your initial reaction?

- A.Denial
- **B.**Avoidance
- C.Anger/frustration
- D.Rescue/protect
- E.Acceptance/acknowledgement









Problem Identification

A. What is the problem?

B. Whose problem is it?

C. Is it a problem that must be resolved?

Steinert Y, BMJ 2008;336:150-3









Steinert's Framework for Analyzing Resident Problems

Knowledge

Skills

Attitudes

Preceptor

Resident

System

Steinert Y, BMJ 2008;336:150-3









What is the Problem?

Knowledge	Skills	Attitudes
Gaps in knowledge of basic or clinical sciences	 Interpreting information Clinical judgment Organization of work Interpersonal skills 	 Motivation Insight Self-assessment

Steinert Y, BMJ 2008;336:150-3









Whose Problem is it?

Preceptor	Resident	System
 Perceptions Expectations Personal experiences or stresses 	 Perceptions Expectations Life stresses Learning disabilities Medical illness Substance misuse 	 Unclear standards or responsibilities Inconsistent teaching/ supervision Lack of ongoing feedback or performance appraisal

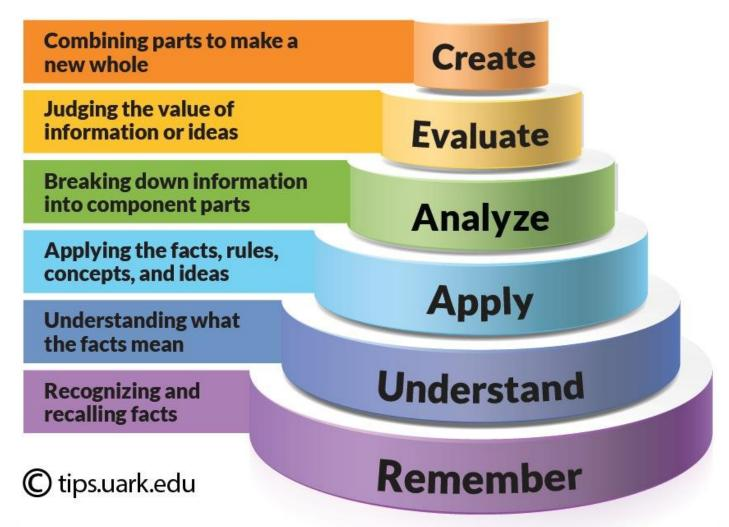








Blooms Taxonomy



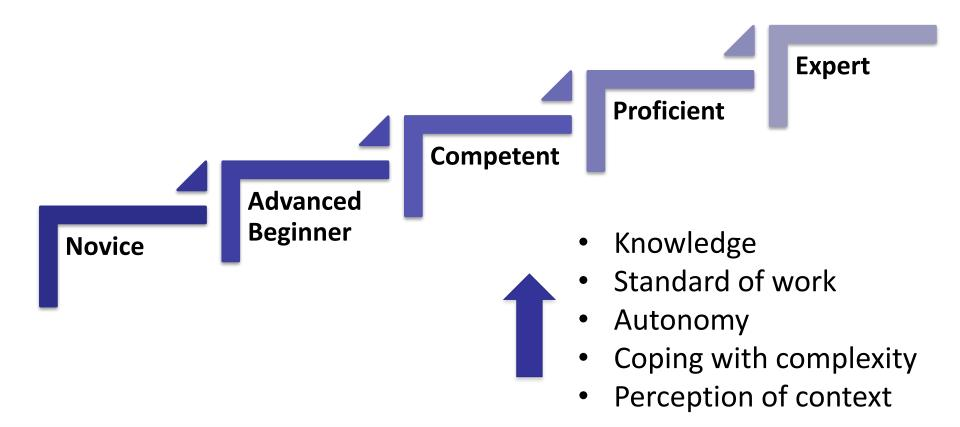








Dreyfus Model of Skill Acquisition











The Dreyfus Model



Expert: Needs to expand knowledge and experience



Proficient: Needs unhindered practice and "the big picture".



Competent: Needs real world exposure.



Advanced Beginner: Needs simple, controlled simulations.



Novice: Needs recipes, monitoring and first successes.

http://blog.envole.net/the-five-levels-of-skill-acquisition-novice-beginner-competent-master-and-expert/



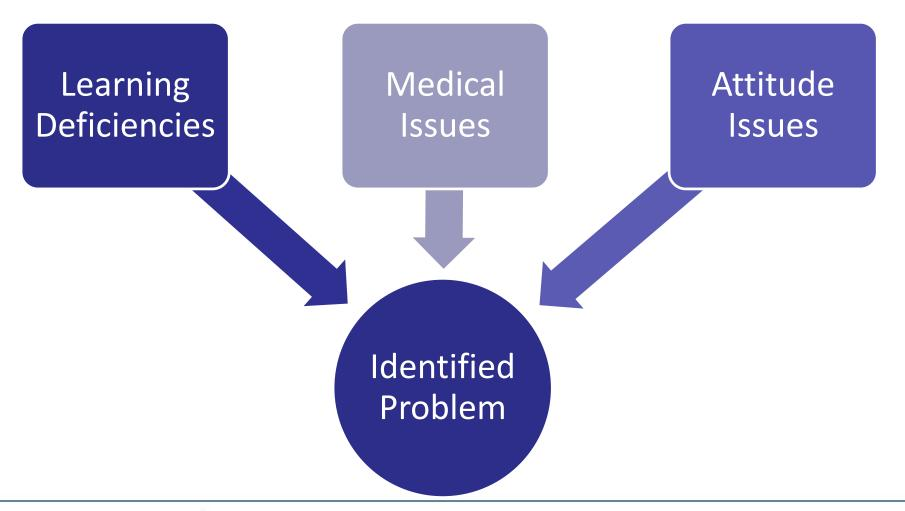
Skills Acquisition







What is the Cause?











Factors to Consider

Learning Deficiencies

- Cognition/metacognition
- Study habits
- Learning environment
- Resident distraction

Attitudes

Affective component of learning

Medical Issues









Cognition

- Conscious mental activities
 - Thinking
 - Understanding
 - Learning
 - Remembering
- To develop problem-solving ability, residents must be able to make connections

http://www.merriam-webster.com/dictionary/cognition









Cognition

- Poorly integrated knowledge
 - Inadequate background knowledge
 - Inability to "connect the dots"
- Anchoring
 - Failure to recognize the need to change an opinion or patient care plan when new information becomes available

Hendricson W, J of Dent Edu 2002;66(1):43-61

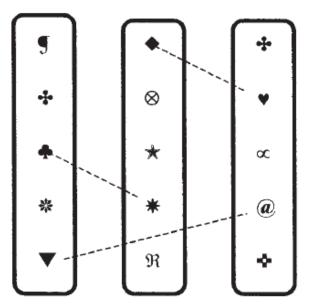








Structure of novices' information

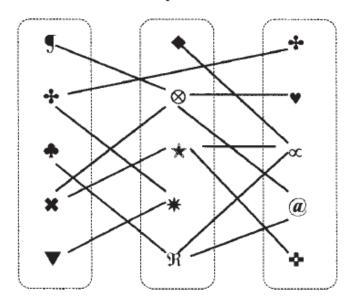


Vertical - compartmentalized

Lack of knowledge linkages requires inefficient "trail & error" searching



Structure of experts' information



Horizontal - networked

Dense neural networking is needed for rapid information retrieval and problem-solving



Source: Hendricson WD, Cohen P. Oral health care in the 21st century: implications for dental and medical education. Acad Med 2001;76(12):1181-1206.

Figure 2. Differences between novices' and experts' mental organization of information









Preceptor Strategies

- Resident needs to build personal meaning by communicating their understanding and interpretation of the information in their own words
- Ask "connect the dot" questions
 - Neuronal linkages established
 - Memory of a response created
 - Increased potential for prompt retrieval in the future

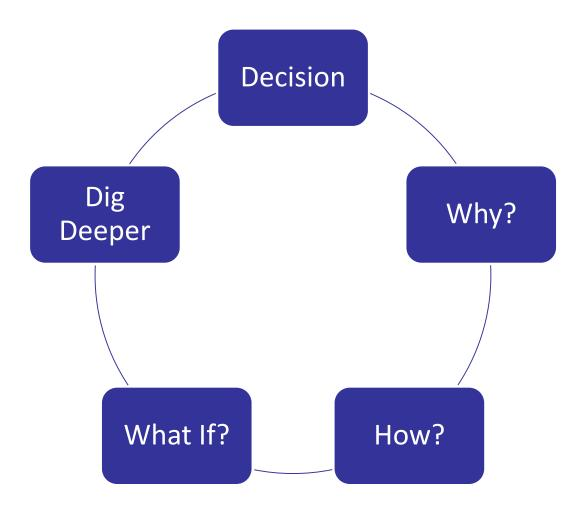








"Connect the Dot" Questions











Metacognition

- Awareness of one's own learning or thinking processes
- Higher-order thinking that enables understanding, analysis and control of one's cognitive processes

http://www.merriam-webster.com/dictionary/metacognition









Metacognition

- Does the resident have poor metacognition?
- Are they unskilled and unaware of it?
 - Make erroneous conclusions
 - Perform tasks poorly
 - Have inaccurate estimates of their capabilities
 - Are overly confident
 - Continue to repeat mistakes, but believe they are doing just fine









Metacognition

- Residents with well developed metacognition
 - Self-correct and fine-tune their behavior and actions
 - Have an appropriate assessment of capabilities
 - Display a level of confidence the corresponds to actual ability









Preceptor Strategies

- Provide precise and directive feedback frequently
- Debrief after each learning activity
- Encourage self-reflection
 - What do you think went well?
 - What didn't work well?
 - What will you do differently next time?









Study Habits

High-Achieving Learners

- Persistent
- Good impulse control
- Sets priorities
- Networks with other learners
- Active learner selfquizzing, writes notes, asks questions, keeps up with assigned readings

Underachieving Learners

- Easily distracted
- Poor impulse control
- Underestimates time needed to study
- Unwilling to sacrifice social time
- Passive learner doesn't take notes or self-assess own learning









Learning Environment

- Is the rotation well organized?
- Do residents have ample opportunity to provide patient care?
- Do you routinely observe them during patient and team interactions?
- Do you routinely provide guidance/coaching or are residents left to fend for themselves?
- Are you enthusiastic, available and approachable?









Scenario # 2

You have Jack on rotation with you. now day 4 and he has been consistently unprepared for rounds each morning, not having reviewed his patients thoroughly prior. You are having to jump in during rounds to provide the missing information for his patients. After rounds, you ask him why he hasn't been prepared and he says (defensively) that he feels he has been.









Polling Question #4

Have you experienced a resident that was <u>not</u> receptive to feedback? What did you observe?

- A. Hostility
- B. Passive aggressiveness
- C. Deflection of feedback
- D. Excessive negative self-talk
- E. All of the above









Affective Component of Learning

Unconscious Incompetence

- optimistic
- eager
- enthusiastic
- naive
- uninformed

Conscious Incompetence

- hesitant
- frequent errors
- low confidence
- defensive
- negative selftalk
- secretive

Conscious Competence

- methodical
- receptive to help or assistance
- quality-oriented

Unconscious Competence

- quick
- accurate
- confident
- uses shortcuts
- sophisticated comprehension
- impatient









Preceptor Strategies

If the resident is defensive...

- Ask for permission to provide feedback
- Discuss what you are observing with the resident
- Be specific & clear in what the problem/issues are and what is expected









Preceptor Strategies

- Consider the stages of competence and be empathetic
- Focus on the appropriate skill level for the resident's training level
- Allow the resident to build from success
 - Start with manageable tasks
 - Expand scope of responsibility as the rotation progresses









Distraction & Health Issues

- Factors outside of residency can impact performance
- Lifestyle influences
 - E.g.: diet, sleep, caffeine consumption, level of physical activity
- Workload and stress management
- Learning disabilities
- Medical illness
- Substance misuse









Preceptor Strategies

- Encourage balance
- Residents are not required to disclose personal health information to preceptors
- Ensure the resident is safe
- Communicate with the Residency Coordinator
- Refer the resident to available resources
 - E.g.: physician, counselor, Employee/Family
 Assistance Program, ombudsperson, mentor









What is the problem?

What are the potential causes?

What are the potential solutions?









- Identify the issue, but then focus on the solution
- Instead of "why", ask "how" or "what"
 - E.g.: "I observed that the medical team was not receptive to your recommendation. How would you change your approach for next time?"









Have the <u>resident</u>:

- Identify what the problem is and why it is important it be resolved
- Strategize a plan of action
- Identify potential obstacles and how they might overcome these
- Document and commit to a plan of action









As the <u>preceptor</u>:

- Guide, but encourage the resident to do the thinking for themselves
- Create learning opportunities
- Hold them accountable follow up!
- Encourage self-reflection (metacognition)
- Praise and encouragement are essential









Objectives

When a different path must be navigated...

4.To provide a process for when a resident fails to meet the expected level of performance for a rotation or the residency program itself









Documentation

- In addition to daily verbal feedback, written documentation is <u>key</u>
 - Provides formal feedback, ensuring resident is aware of their current performance level
 - Communicates the actions needed to improve their performance
 - Serves as a record
 - Imparts a degree of seriousness









Preceptor Strategies

- Maintain a daily log
 - What has the resident been doing well?
 - What are the areas of struggle?
- Document specific examples that you have observed or have been made aware of by other health care team members









Questions to Ask

- 1. Are there issues of patient safety?
- 2. Are preceptors, staff, or other residents changing their own practices to accommodate the resident's deficiencies?
- 3. How often has the resident come to your attention for negative reasons?
- 4. Have other preceptors noticed a problem?











Questions to Ask

- 5. What is the feedback from other health care team members?
- 6. If performance improves as a result of additional intervention, will this be sustained after residency?

Roberts NK et al. Grad Med Educ 2011;3(2):127-9









Failing to Fail

- Professionalism and clinical performance issues can lead to serious patient care issues
- Consider the messaging to other residents, coworkers and the general public
 - Is the fate of the individual more important than patient care and safety?
- Can significantly affect morale
- Diminishes our profession

Roberts NK et al. Grad Med Educ 2011;3(2):127–9 Dudek NL et al. Acad Med 2005 Oct;80(10 Suppl):S84–7









Preceptor Strategies

- Consequences for not addressing the problem are clear and communicated both verbally and in writing
- The resident is in control of the situation
- Although you are bringing it to the resident's attention, preceptors should <u>not</u> assume responsibility for fixing or resolving their problems

Roberts NK et al. J Grad Med Educ 2011;3(2):127-9









Solicit Help

- Communicate with your Residency Coordinator early
- Involve a third party in the discussion
 - E.g.: Residency Coordinator or Director, Clinical Coordinator or Supervisor
- Refer the resident to available resources
 - E.g.: physician, counselor, Employee/Family
 Assistance Program, ombudsperson, mentor

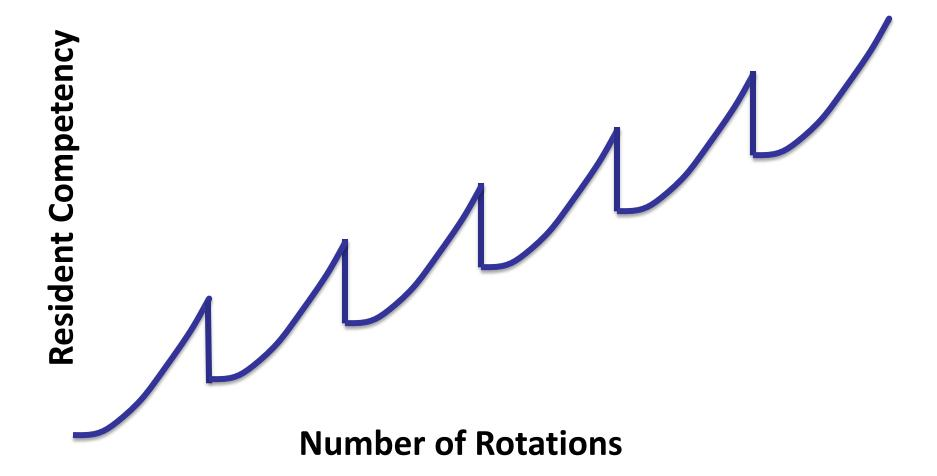








The Climb











Summary

- Invest the time upfront to set up for success
- Identify the problem
- Consider potential causes/factors
- Focus on the plan/solution
- Create a learning plan
- Document, document, document!
- Solicit help early









Questions?







